SPOL PROGRAM REVIEW OVERVIEW





What Is SPOL?

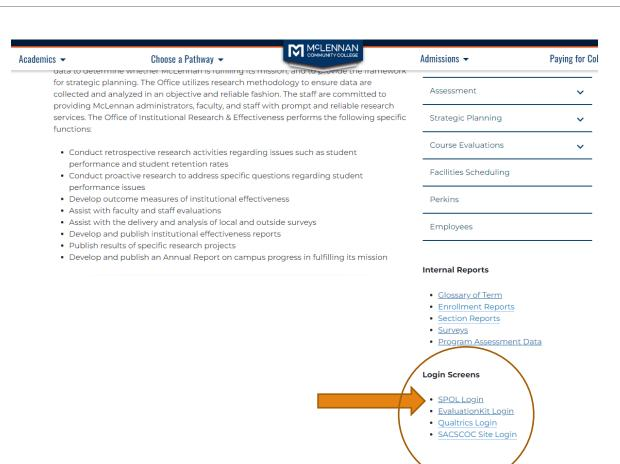
Strategic Planning Online (SPOL) is the platform used by MCC to maintain and track Unit Level Plans (ULPs), the ACE/SLO process, and Program Reviews. All steps of each process are to be completed in the system and are aimed at seeking continual improvement in order to achieve greater success.

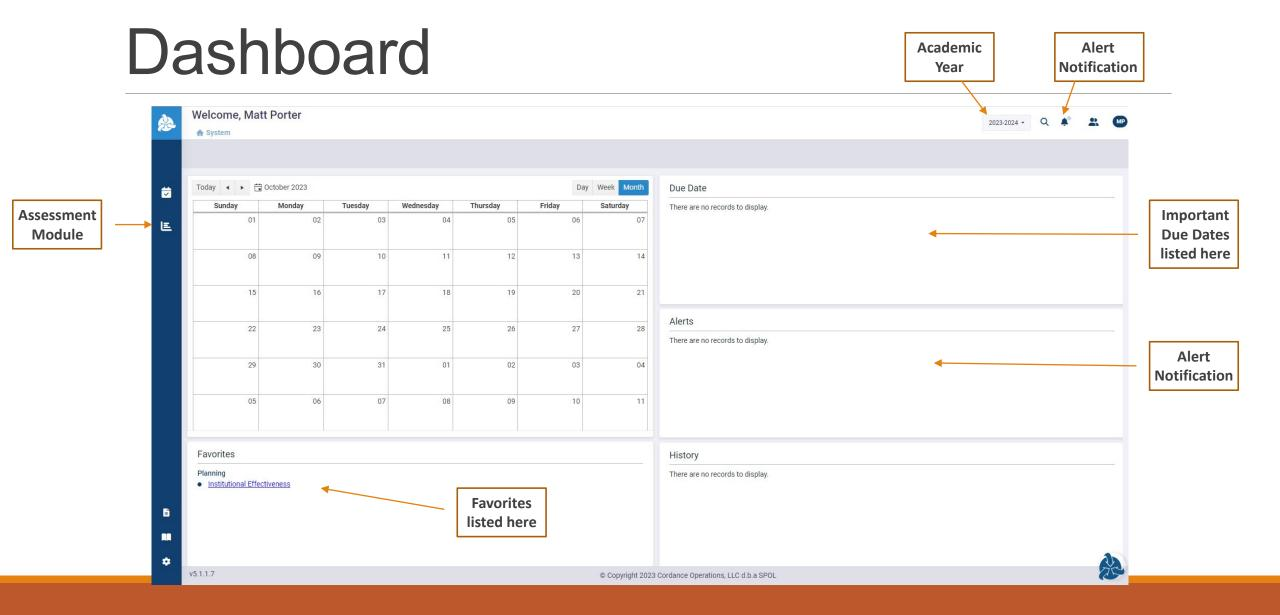
Our hope is that, with training and time, you will find this system to be useful to you in these efforts! And, remember, we are here to help!



How do I login?

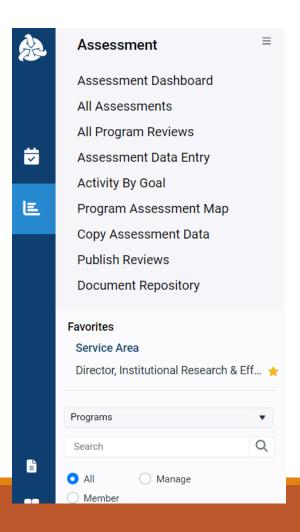
- Go to www.mclennan.edu/data
- Click 'SPOL Login' under Login Screens.
- Use your MCC credentials to login





Find Your Unit

To find your Program (Instructional Units) or Service Area (Non-Instructional Units), click the Assessment Module icon on the left. The unit(s) to which you have access will appear in the navigation menu.



Setting Your Favorites

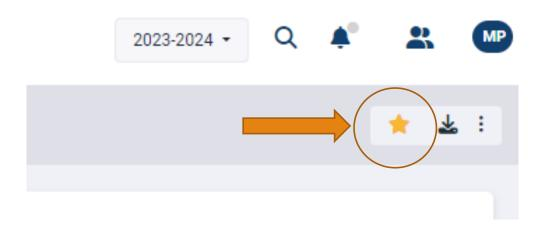
To set your favorites:

Once you have selected your unit,

click the star located on the top-left,

under the academic year. The star will

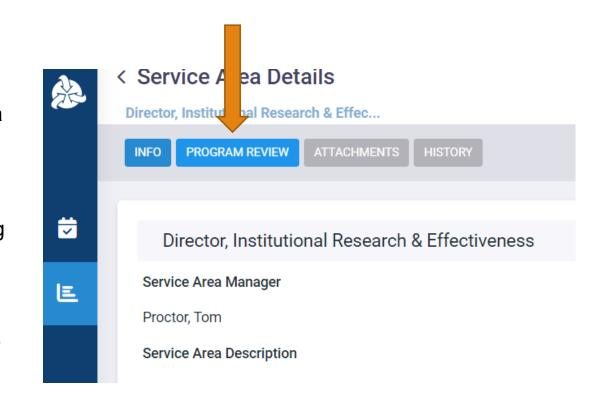
turn gold when it has been selected.



Accessing Your Program Review Template

Once you have selected your unit, click the 'Program Review' tab across the top.

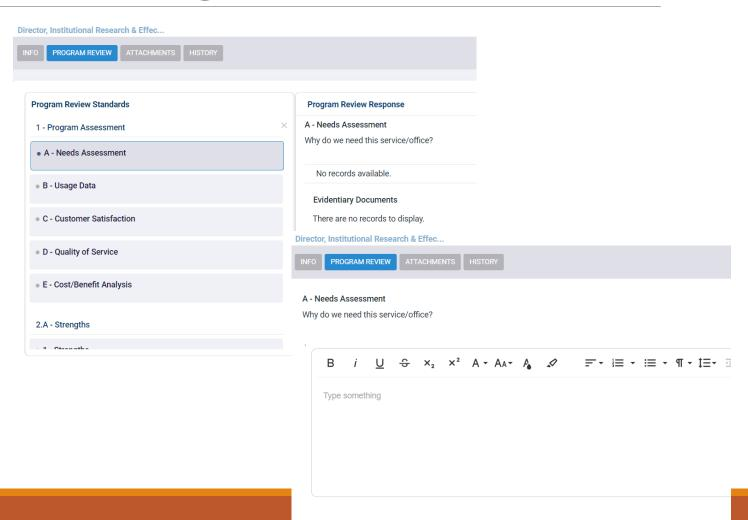
- For Instructional Programs: You will have access to a Program Review template every year to complete.
- Program Review for 2023-2024. This is just for a testing ground. Beginning in 2024-2025, you will only see a Program Review template under this tab in years when you have a Program Review to complete. (If you are on the schedule for a Program Review and do not see a template, please contact the IE Office.)



Completing Your Program Review

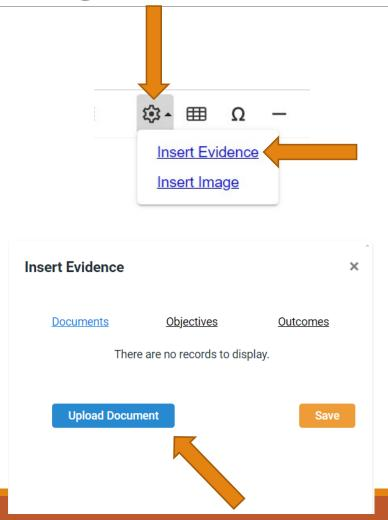
To complete your Program Review, simply fill out the requested data in each section of the template by:

- 1. Selecting the section;
- Clicking 'edit;'
- Answering the question in the dialogue box provided;
- 4. Clicking 'save' at the bottom.



Attachments: Uploading a Document

- Still in 'Edit,' select the 'Settings' icon (see screenshot) and click 'Insert Evidence.'
- Here, you can upload a document to your Document Repository by selecting 'Upload Document' and 'Upload' under the appropriate folder in the repository.
- After uploading, click 'Assign Document.'



3-year Program Review Schedule

The link below will take you to the Office of Institutional Research and Effectiveness website. The first link on this page is for the Assessment at MCC, Procedure & Process Guide. Please see pp. 16-18 in this guide for the Program Review schedule.

Assessment at MCC, Procedure & Process Guide

Have questions? Contact us!

Tom Proctor

RE 122

Ext. 8619

tproctor@mclennan.edu

Matt Porter

RE 120

Ext. 8459

mporter@mclennan.edu